MOODY'S INVESTORS SERVICE

CREDIT OPINION

8 December 2022

Update

Send Your Feedback

RATINGS

The Co-operative Bank Holdings Limited

Domicile	Manchester, United Kingdom
Long Term CRR	Not Assigned
Long Term Issuer Rating	Not Available
Туре	Not Available
Outlook	Not Available

Please see the <u>ratings section</u> at the end of this report for more information. The ratings and outlook shown reflect information as of the publication date.

Contacts

Farooq Khan +44.20.7772.1638 VP-Senior Analyst farooq.khan@moodys.com

Laurie Mayers +44.20.7772.5582 Associate Managing Director laurie.mayers@moodys.com

Yannis Gougoulias +44.20.7772.5545 Associate Analyst yannis.gougoulias@moodys.com

CLIENT SERVICES

Americas	1-212-553-1653
Asia Pacific	852-3551-3077
Japan	81-3-5408-4100
EMEA	44-20-7772-5454

The Co-operative Bank Holdings Limited

Update following ratings upgrade

Summary

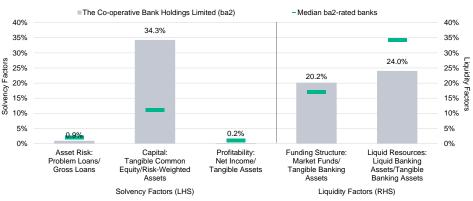
The Ba1 long-term deposit ratings of <u>The Co-operative Bank plc</u> (The Co-operative Bank), the operating company of The Co-operative Bank Holdings Limited (The Co-operative Bank Holdings), reflect the bank's standalone creditworthiness, expressed in its ba2 standalone Baseline Credit Assessment (BCA); the low loss given failure of the bank's deposits, which results in a one-notch uplift; and our assessment of a low probability of support from the <u>Government of the United Kingdom</u> (Aa3 stable), which does not lead to any uplift. The Co-operative Bank's ba2 BCA reflects the bank's improving profitability, supported by rising interest rates and robust volumes, which is a sign of progress towards a sustainable capital generative business model. Nevertheless, the bank still suffers from weak efficiency.

The Ba3 senior unsecured debt rating of <u>The Co-operative Bank Finance p.l.c.</u> (The Co-operative Bank Finance) - the intermediate holding company of The Co-operative Bank - reflects a moderate loss given failure, and our assumption of a low probability of government support, which do not provide any uplift.

On 2 December 2022, Moody's upgraded the deposit ratings of The Co-operative Bank to Ba1 as well as its BCA to ba2. The senior unsecured debt rating of The Co-operative Bank Finance, was upgraded to Ba3. The outlook on the senior unsecured debt rating of The Cooperative Bank Finance and on the long-term deposit ratings of The Co-operative Bank was changed to positive from stable.

Exhibit 1

Rating Scorecard - Key financial ratios



We assign a BCA to The Co-operative Bank based on the consolidated financials of The Co-operative Bank Holdings. The chart shows the financial ratios of The Co-operative Bank Holdings. Source: Moody's Investors Service

Credit strengths

- » Low stock of problem loans
- » Stable retail funding
- » Ample liquidity

Credit challenges

- » Weak efficiency
- » Limited market access
- » Largely monoline business model

Outlook

The outlooks on The Co-operative Bank Finance's senior unsecured debt rating and The Co-operative Bank's long-term deposit ratings are positive. The outlooks reflect further potential improvements in The Co-operative Bank's core profitability, supporting organic capital generation, which would be more commensurate with a higher rating.

Factors that could lead to an upgrade

The Co-operative Bank's BCA could be upgraded following a stronger than expected improvement in profitability, leading to durable and sustainable internal capital generation through earnings. An upgrade of the BCA would lead to an upgrade of the long-term deposit ratings of The Co-operative Bank and the senior unsecured debt rating for The Co-operative Bank Finance.

The Co-operative Bank Finance's senior unsecured debt rating and The Co-operative Bank's long-term deposit ratings could also be upgraded following a material increase in the stock of bail-in-able liabilities issued by The Co-operative Bank Finance or by The Co-operative Bank.

Factors that could lead to a downgrade

The Co-operative Bank's BCA could be downgraded following evidence that the bank will not return to a sustainable level of net profitability beyond 2022 or if asset risk began to show strong signs of weakness. A downgrade of The Co-operative Bank's BCA would lead to a downgrade of all long-term ratings of The Co-operative Bank and The Co-operative Bank Finance.

This publication does not announce a credit rating action. For any credit ratings referenced in this publication, please see the issuer/deal page on https://ratings.moodys.com for the most updated credit rating action information and rating history.

Key indicators

Exhibit 2

The Co-operative Bank Holdings Limited (Consolidated Financials) [1]

	06-22 ²	12-21 ²	12-20 ²	12-19 ²	12-18 ²	CAGR/Avg. ³
Total Assets (GBP Billion)	29.1	29.3	25.6	23.4	23.1	6.8 ⁴
Total Assets (USD Billion)	35.3	39.6	35.0	31.0	29.4	5.3 ⁴
Tangible Common Equity (GBP Billion)	1.6	1.7	1.4	1.5	1.6	0.04
Tangible Common Equity (USD Billion)	2.0	2.2	1.9	2.0	2.1	(1.3)4
Problem Loans / Gross Loans (%)	0.7	0.7	0.9	1.4	2.8	1.35
Tangible Common Equity / Risk Weighted Assets (%)	34.3	38.1	29.5	31.7	32.5	33.2 ⁶
Problem Loans / (Tangible Common Equity + Loan Loss Reserve) (%)	8.6	8.7	11.2	16.6	29.0	14.8 ⁵
Net Interest Margin (%)	1.5	1.2	1.1	1.4	1.5	1.4 ⁵
PPI / Average RWA (%)	2.2	0.2	-1.4	-1.8	-1.9	-0.56
Net Income / Tangible Assets (%)	0.2	0.4	0.6	0.3	0.0	0.35
Cost / Income Ratio (%)	77.7	97.2	122.0	122.9	126.5	109.3 ⁵
Market Funds / Tangible Banking Assets (%)	20.5	20.2	11.4	8.7	8.7	13.9 ⁵
Liquid Banking Assets / Tangible Banking Assets (%)	24.1	24.0	21.5	17.7	18.2	21.1 ⁵
Gross Loans / Due to Customers (%)	101.1	98.9	91.3	93.7	94.1	95.8 ⁵
· · · · · · · · · · · · · · · · · · ·						

[1] All figures and ratios are adjusted using Moody's standard adjustments. [2] Basel III - fully loaded or transitional phase-in; IFRS. [3] May include rounding differences because of the scale of reported amounts. [4] Compound annual growth rate (%) based on the periods for the latest accounting regime. [5] Simple average of periods for the latest accounting regime. [6] Simple average of Basel III periods.

Sources: Moody's Investors Service and company filings

Profile

The Co-operative Bank plc (The Co-operative Bank) is a UK-based commercial bank that provides banking and related financial products and services to retail and corporate customers only in the UK. Most of its assets are residential mortgages, but the bank also provides loans to small and medium-sized companies, credit cards and consumer loans. Most of The Co-operative Bank's funding comes from its retail clients via current accounts and savings accounts. As of September 2022, The Co-operative Bank had total consolidated assets of £29.2 billion.

The Co-operative Bank was established in 1872 as the Loan and Deposit Department of the Co-operative Wholesale Society. In January 2009, the bank merged with Britannia Building Society, the second-largest building society in the UK at the time.

In 2013 and 2017, The Co-operative Bank underwent two liability management exercises, which led to a substantially higher Common Equity Tier 1 capital ratio and the creation of a new holding company, The Co-operative Bank Holdings Limited (The Co-operative Bank Holdings). The bank is privately held, with the largest shareholders of the holding company now being private equity firms and hedge funds. The main shareholder before the first liability management exercise in 2013, The Co-operative Group, no longer has a stake in The Co-operative Bank or in The Co-operative Bank Holdings.

The Co-operative Bank issues debt compliant with its minimum requirement for own funds and eligible liabilities (MREL) out of an intermediate holding, The Co-operative Bank Finance p.l.c. (The Co-operative Bank Finance), which sits between The Co-operative Bank Holdings and The Co-operative Bank. To date, the intermediate holding company has issued a £200 million Tier 2 bond in April 2019, £200 million senior unsecured bond in November 2020 and a £250 million senior unsecured bond in April 2022.

Exhibit 3

The group's organisational structure

The Co-operative Bank Holdings Limited	Ultimate parent
100%	
The Co-operative Bank Finance p.l.c.	Intermediate parent for the issuance of debt and capital
100%	
The Co-operative Bank plc	Operating company with banking license
Source: Company reports	

Detailed credit considerations

We assign a ba2 BCA to The Co-operative Bank based on the consolidated financials of The Co-operative Bank Holdings. The financial data in the following sections is sourced from The Co-operative Bank Holdings' consolidated financial statements, unless otherwise stated.

Low stock of problem loans

We assign an Asset Risk score of a3 to reflect the downside risk of a potential increase in problem loans in the next two years and the operational risks related to executing a strategy that aims to achieve sustainable profitability.

The Co-operative Bank is largely a residential mortgage lender. In September 2022, 94% of the bank's loan book was composed of secured retail mortgages, with the remainder split between unsecured consumer lending (1%), small and medium-sized enterprise (SME) lending (5%, of which around 40% benefits from full government guarantees).

Most of the legacy corporate lending (around 95%) comprises loans that carry low risk; however, they do not generate sufficient returns (for example, lending to housing associations).

The Co-operative Bank's stock of problem loans is low, representing 0.7% of gross loans as of September 2022. The problem loan ratio significantly decreased since its 11% peak in 2012 (see Exhibit 4), mainly reflecting the disposal of a portfolio of weak mortgages labelled Optimum.

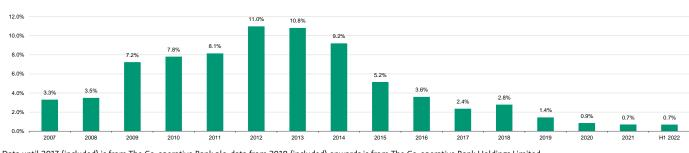


Exhibit 4 Problem loans have significantly reduced Problem loans as a percentage of gross loans

Data until 2017 (included) is from The Co-operative Bank plc; data from 2018 (included) onwards is from The Co-operative Bank Holdings Limited. Source: Moody's Investors Service

Improving capital adequacy yet low leverage

The Co-operative Bank's Capital score is baa1 to reflect our view that the bank's capital is now more resilient to stress, the bank's historically weak but improving organic capital generation and weak leverage.

The Co-operative Bank has high risk-weighted capital ratios. As of September 2022, the bank's Common Equity Tier 1 (CET1) capital ratio was 19.3%, while its total capital ratio was 22.6%¹. We also calculate a very high tangible common equity/risk-weighted assets (RWA) of 34.3% as of June 2022 $\frac{2}{2}$.

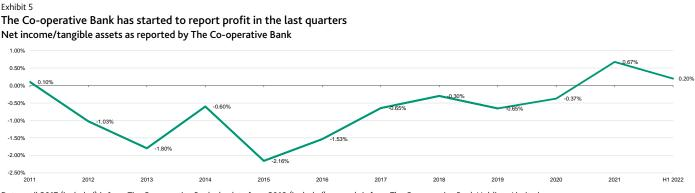
Capital has improved significantly in recent years, following a recapitalisation plan in 2017 and the disposal of a large portion of legacy assets, which is positive. As of September 2022, The Co-operative Bank reported that it had a 12.3% CET1 requirement and a 13.1% total capital requirement.

The Co-operative Bank reported that as of October 2022, it is compliant with the undisclosed Prudential Regulation Authority buffer, which sits above the minimum regulatory requirements (Pillar 1 + Pillar 2A) and whose purpose is to provide additional loss absorbency in a stress scenario, for the first time since 2013. The Co-operative Bank's capacity to generate profit has improved following recent rate rises which enables the bank to recover capitalisation under stress.

The Co-operative Bank reported a weak 3.8% leverage ratio as of September 2022, calculated using the guidelines from the Bank of England. This has risen in recent quarters however.

Recovering profitability hampered by weak efficiency

We assign a Profitability score of ba3 to The Co-operative Bank to reflect our expectation that the bank's profitability will improve in full year 2022 and 2023 from historically very weak levels.



Data until 2017 (included) is from The Co-operative Bank plc; data from 2018 (included) onwards is from The Co-operative Bank Holdings Limited. Source: Moody's Investors Service

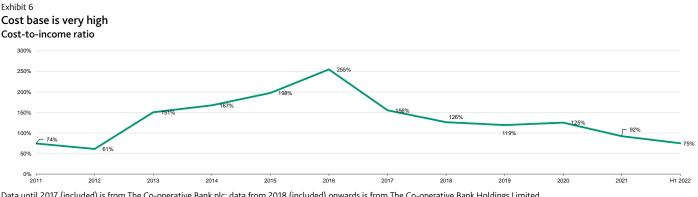
In September 2022, the bank posted \pm 68.2 million net income with net income to tangible assets of 0.3% (annualized). This followed a net profit of \pm 130.0 million in 2021, which was in large part due to the use of tax loss carried forward and other deferred tax items, and a net loss of \pm 95.7 million net loss in 2020.

The improved profit reflects a substantial increase in net interest income (41% to 329.1 million), which more than offsets higher operating expenses (9% to 270.5 million).

We expect the Co-operative Bank's profitability will continue to improve. Given the structure of its balance sheet, BoE rate rises will lead to a pick up in its net interest income as it reprices new lending at higher rates and passes back 60% of rate increases to its depositors. The bank's pre-provision income will be helped by the rate rises while we expect a continued reduction in restructuring costs and in pandemic-related expected loss charges.

Achieving strong sustainable profitability will still be difficult. This is because of the dependence on rapid volume growth in a still-fragile economy; the need to grow the net interest income amid declining margins in the UK residential mortgage business (more than 90% of The Co-operative Bank's loan book); and a high cost base.

Additionally, the bank's cost of funding is elevated because of the issuance of senior and subordinated bonds by The Co-operative Bank Finance (9.5% coupon for the Tier 2 notes issued in 2019 and 9% coupon for the senior notes issued in 2020). The £250 million issuance to meet the bank's MREL requirement was issued at a 6% annual rate, below the cost of any prospective AT1 issuance. In addition, the bank's cost base remains challenged due to a large legacy cost base which is taking time to reach a sustainable level relative to income.



Data until 2017 (included) is from The Co-operative Bank plc; data from 2018 (included) onwards is from The Co-operative Bank Holdings Limited. Source: Moody's Investors Service

Market access is limited by high funding costs

We assign a Funding Structure score of ba1 to The Co-operative Bank to reflect the challenges the bank faces in accessing the unsecured debt market at average market prices as well as incorporating recent issuances.

The reliance of The Co-operative Bank on wholesale funding however is relatively low; wholesale funding represented 21% of tangible banking assets as of June 2022. The Co-operative Bank is mostly funded through deposits (£20.4 billion as of September 2022, compared with £21.1 billion as of December 2021). Most of these deposits are customer demand savings accounts (£9.4 billion) and current accounts (£6 billion), which have been historically sticky during the liability management exercises in 2013 and 2017. The remaining deposits are from SMEs (£3.4 billion) and term savings accounts (£1.5 billion).

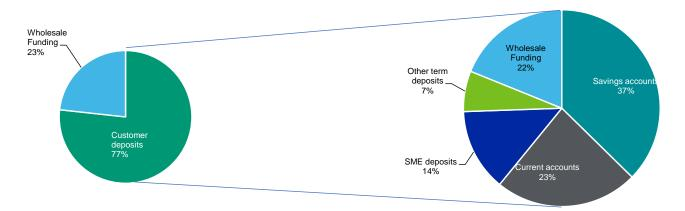
The remainder of The Co-operative Bank's funding as of September 2022 was mainly composed of \pm 5.2 billion drawings from the Bank of England's Term Funding Scheme with additional incentives for SMEs (TFSME) - the bank drew additional \pm 1.1 billion under the TFSME scheme in October 2021, ahead of the deadline. As of September 2022, The Co-operative Bank also had around \pm 0.2 billion residential mortgage-based securities (RMBS), and \pm 0.2 billion repos.

The Co-operative Bank Finance issued a £200 million 10-year Tier 2 bond at a high 9.5% interest rate in April 2019 and a £200 million five-year (callable after four years) senior bond in November 2020, also at a high 9% interest rate.

The Bank of England recently reviewed the MREL requirements for non-systemic banks, including The Co-operative Bank, which will need to comply with the final requirements by 1 January 2023. The Co-operative Bank indicated that, to meet the requirement, they would issue Additional Tier 1 securities (amount unspecified) by the end of 2022, however it issued senior unsecured MREL instead; we expect that the bank will likely need to continue to offer an interest rate significantly above other UK retail banks, albeit potentially with a lower gap than the previous unsecured issuance when issuing capital/ MREL instruments.

Exhibit 7

The Co-operative Bank is mostly funded through deposits Funding split as of June 2022



Wholesale funding includes TFSME, securitisations, repos, and the Tier 2 instrument issued by The Co-operative Bank Finance. Sums do not fully match due to rounding. Source: Moody's Investors Service

The Co-operative Bank has sound liquidity against its limited market funding. The stock of liquid assets was high at 24.1% of the bank's tangible banking assets as of September 2022. The assigned baa3 score reflects our expectation that liquid assets/tangible banking assets will decline slightly as the credit demands increase and the bank stock of loans grows, and that a portion of assets that we classify as liquid are encumbered.

In September 2022, the balances with the Bank of England, gilts, and liquid government and bank bonds were £6.2 billion. In addition, The Co-operative Bank had £0.3 billion of other liquid assets and £1.9 billion of contingent liquidity. In June 2022, the bank's stock of liquid banking assets remained high; at the same time, £280 million cash and balances at central banks £333 million investment securities are encumbered.

The Co-operative Bank reported a 270% liquidity coverage ratio as of September 2022.

Largely monoline business

The Co-operative Bank's Financial Profile score is ba1.

We apply a negative qualitative adjustment to reflect the lack of business diversification. Although The Co-operative Bank provides a series of products to its retail clients, more than 90% of the bank's loan book is composed of residential mortgages. The remainder of the bank's loan book is composed of loans to SMEs and a small unsecured loan book.

ESG considerations

The Co-operative Bank Finance p.l.c.'s ESG Credit Impact Score is Moderately Negative CIS-3

Exhibit 8 ESG Credit Impact Score CIS-3 Moderately Negative For an issuer scored CIS-3 (Moderately Negative), its ESG attributes are overall considered as having a limited impact on the current rating, with greater potential for future negative impact over time. The negative influence of the overall ESG attributes on the rating is

Source: Moody's Investors Service

more pronounced compared to an issuer scored CIS-2.

The Co-operative Bank's ESG Credit Impact Score is moderately negative (**CIS-3**), reflecting the negative rating impact of the bank's governance risks, which reflect challenges from concentrated ownership and its loss making track record. Environmental and social factors have a limited impact on the rating.

Exhibit 9 ESG Issuer Profile Scores



Source: Moody's Investors Service

Environmental

The Co-operative Bank faces low environmental risks. The banks has limited exposure to carbon transition because its loan book is predominantly comprised of retail mortgages.

Social

The Co-operative Bank faces high industrywide social risks from customer relations: regulatory risk, litigation exposure and high compliance standards, as well as cyber risk and the financial and reputational implications of data breaches. The group also faces industrywide moderate social risks related to potential competition from technological firms and other disruptors.

Governance

The Co-operative Bank's governance risks are moderately high. The shareholder structure of The Co-operative Bank, with voting rights concentrated amongst a few hedge funds and buy side firms, could lead to imprudent risk practices and limited independence of the Board, despite the majority of board members being officially independent and approved by the regulator. However, to date we do not have concerns regarding the true independence of The Co-operative Bank's board or the de-risking strategy they have pursued, particularly in light of their full regulatory capital buffer compliance. In addition, the bank's current risk framework and capital and liquidity management are consistent with The Co-operative Bank's simple business model and in line with industry best practice.

ESG Issuer Profile Scores and Credit Impact Scores for the rated entity/transaction are available on Moodys.com. In order to view the latest scores, please click <u>here</u> to go to the landing page for the entity/transaction on MDC and view the ESG Scores section.

Support and structural considerations

Loss Given Failure (LGF) analysis

The Co-operative Bank is subject to the UK's implementation of the European Union Bank Recovery and Resolution Directive, which we consider an operational resolution regime.

Our advanced LGF analysis assumes a residual tangible common equity of 3%, post-failure losses of 8% of tangible banking assets, a 25% run-off in junior wholesale deposits and a 5% run-off in preferred deposits. These assumptions are in line with our standard assumptions. Particularly for The Co-operative Bank and other retail-funded banks in the UK, we assume the proportion of deposits considered junior at 10%, relative to our standard assumption of 26%, because of the bank's largely retail-oriented depositor base.

Our forward-looking LGF analysis indicates that The Co-operative Bank's deposits are likely to face a low loss given failure, driven by the residual equity that we expect in a resolution scenario, the recent issuance from the holding company, the volume of deposits themselves, and our expectation that it will grow its assets only moderately. As a result, deposits receive a one-notch uplift relative to the bank's BCA.

For the holding company's senior unsecured debt, our LGF analysis shows a moderate loss given failure, resulting in no uplift from the bank's BCA. This is because we expect the volume of senior unsecured and subordinated debt issued by the holding company to remain broadly stable as the bank's grows its assets only moderately.

We expect The Co-operative Bank to issue additional MREL-eligible debt, which could reduce loss given failure for the bank's depositors and for the Co-operative Bank Finance's bondholders. Nevertheless, the issuance plan is still uncertain because the regulation for medium-sized banks in the UK may change. Therefore, we do not incorporate future issuances in the advanced LGF analysis.

Government support considerations

There is a low likelihood of government support for The Co-operative Bank's wholesale deposits and for the debt issued by The Co-operative Bank Finance in the event of its failure, resulting in no uplift.

This probability reflects the bank's low market share in the UK market and its non-systemic nature compared with the country's largest banks, as well as the loss-absorbing nature of the debt issued by holding companies.

Counterparty Risk (CR) Assessment

The Co-operative Bank's CR Assessments are Baa2(cr)/Prime-3(cr)

The long-term CR Assessment is three notches above the bank's BCA of ba2. The uplift results from the buffer against default provided to the operating obligations by the residual equity that we expect in resolution, by the debt issued by The Co-operative Bank Finance, by our expectation of additional debt issued by The Co-operative Bank Finance, by deposits and by our expectation that The Co-operative Bank's assets will grow only moderately in the next two years. The long-term CR Assessment does not include any further uplift from our expectation of a low probability of government support. The main difference from our Advanced LGF approach that is used to determine instrument ratings is that the CR Assessment captures the probability of default on certain senior obligations, rather than the expected loss. Therefore, we focus purely on subordination and do not take the volume of the instrument class into consideration.

Counterparty Risk Ratings (CRRs)

The Co-operative Bank's CRRs are Baa3/Prime-3

The long-term CRRs are two notches above the bank's BCA of ba2. The uplift derives from the buffer against default provided to the operating obligations by the residual equity that we expect in resolution, by the debt issued by The Co-operative Bank Finance, by our expectation of additional debt issued by The Co-operative Bank Finance, by deposits and by our expectation that The Co-operative Bank's assets will grow moderately in the next two years. The long-term CRRs do not include any further uplift from our expectation of a low probability of government support.

Methodology and scorecard

About Moody's Bank Scorecard

Our scorecard is designed to capture, express and explain in summary form our Rating Committee's judgement. When read in conjunction with our research, a fulsome presentation of our judgement is expressed. As a result, the output of our scorecard may materially differ from what suggested by raw data alone (though it has been calibrated to avoid the frequent need for strong divergence). The scorecard output and the individual scores are discussed in rating committees and may be adjusted up or down to reflect conditions specific to each rated entity.

Rating methodology and scorecard factors

Exhibit 10

The Co-operative Bank Holdings Limited

Macro Factors						
Weighted Macro Profile Strong +	100%					
Factor	Historic Ratio	Initial Score	Expected Trend	Assigned Score	Key driver #1	Key driver #2
Solvency						
Asset Risk						
Problem Loans / Gross Loans	0.9%	aa2	\leftrightarrow	a3	Expected trend	Operational risk
Capital						
Tangible Common Equity / Risk Weighted Assets (Basel III - fully loaded)	34.3%	aa1	$\downarrow\downarrow$	baa1	Nominal leverage	
Profitability						
Net Income / Tangible Assets	0.2%	b1	\leftrightarrow	ba3	Earnings quality	Expected trend
Combined Solvency Score		a1		baa2		
Liquidity						
Funding Structure						
Market Funds / Tangible Banking Assets	20.2%	baa1	\leftrightarrow	ba1	Lack of market access	
Liquid Resources						
Liquid Banking Assets / Tangible Banking Assets	24.0%	baa1	\leftrightarrow	baa3	Asset encumbrance	Expected trend
Combined Liquidity Score		baa1		ba1		
Financial Profile				baa3		
Qualitative Adjustments				Adjustment		
Business Diversification				-1		
Opacity and Complexity				0		
Corporate Behavior				0		
Total Qualitative Adjustments				-1		
Sovereign or Affiliate constraint				Aa3		
BCA Scorecard-indicated Outcome - Range				baa3 - ba2		
Assigned BCA				ba2		
Affiliate Support notching				0		
Adjusted BCA				ba2		
Deleves Chest				0/ :=	at failure	0/ at failure

Balance Sheet	in-scope	% in-scope	at-failure	% at-failure
	(GBP Million)	-	(GBP Million)	
Other liabilities	6,880	23.7%	8,320	28.7%
Deposits	20,581	71.0%	19,141	66.0%
Preferred deposits	18,523	63.9%	17,597	60.7%
Junior deposits	2,058	7.1%	1,544	5.3%
Senior unsecured holding company debt	450	1.6%	450	1.6%
Dated subordinated holding company debt	200	0.7%	200	0.7%
Equity	869	3.0%	869	3.0%
Total Tangible Banking Assets	28,980	100.0%	28,980	100.0%

Notching Rating

Assessment

Assigned Additional Preliminary

LGF

Guidance notching

Debt Class	De Jure wate	erfall De Facto w	aterfall	Not	LGF		
	Instrument Su	ub- Instrument	Sub-	De Jure	De Facto	Notching	
	volume + ordii	nation volume + o	dination			Guidance	ļ
	subordination	subordination subordination				VS.	
						Adjusted	
						BCA	

							BCA			
Counterparty Risk Rating	10.6%	10.6%	10.6%	10.6%	2	2	2	2	0	baa3
Counterparty Risk Assessment	10.6%	10.6%	10.6%	10.6%	3	3	3	3	0	baa2 (cr)
Deposits	10.6%	5.2%	10.6%	5.2%	1	1	1	1	0	ba1

Instrument Class	Loss Given	······································		Government	Local Currency	Foreign
	Failure notching	notching	Assessment	Support notching	Rating	Currency Rating
Counterparty Risk Rating	2	0	baa3	0	Baa3	Baa3
Counterparty Risk Assessment	3	0	baa2 (cr)	0	Baa2(cr)	
Deposits	1	0	ba1	0	Ba1	Ba1

[1] Where dashes are shown for a particular factor (or sub-factor), the score is based on non-public information. Source: Moody's Investors Service

Ratings

Exhibit 11

Category	Moody's Rating
THE CO-OPERATIVE BANK PLC	
Outlook	Positive
Counterparty Risk Rating	Baa3/P-3
Bank Deposits	Ba1/NP
Baseline Credit Assessment	ba2
Adjusted Baseline Credit Assessment	ba2
Counterparty Risk Assessment	Baa2(cr)/P-3(cr)
THE CO-OPERATIVE BANK FINANCE P.L.C.	
Outlook	Positive
Issuer Rating	Ba3
Senior Unsecured -Dom Curr	Ba3
ST Issuer Rating	NP
Source: Moody's Investors Service	

Endnotes

1 The Co-operative Bank uses the Internal Ratings-Based (IRB) approach to calculate credit risk for its capital requirements.

2 Our tangible common equity ratio is significantly higher than the bank's reported CET1 ratio. This is mainly because our tangible common equity includes the £441.6 million reserves recognised following the separation of The Co-operative Bank's pension scheme from that of The Co-operative Group. If we exclude the reserves, our tangible common equity ratio as of June 2022 would be around 25.1%; this compares with a CET1 ratio of 18.9% as of the same date.

© 2022 Moody's Corporation, Moody's Investors Service, Inc., Moody's Analytics, Inc. and/or their licensors and affiliates (collectively, "MOODY'S"). All rights reserved. CREDIT RATINGS ISSUED BY MOODY'S CREDIT RATINGS AFFILIATES ARE THEIR CURRENT OPINIONS OF THE RELATIVE FUTURE CREDIT RISK OF ENTITIES, CREDIT COMMITMENTS, OR DEBT OR DEBT-LIKE SECURITIES, AND MATERIALS, PRODUCTS, SERVICES AND INFORMATION PUBLISHED BY MOODY'S (COLLECTIVELY, "PUBLICATIONS") MAY INCLUDE SUCH CURRENT OPINIONS. MOODY'S DEFINES CREDIT RISK AS THE RISK THAT AN ENTITY MAY NOT MEET ITS CONTRACTUAL FINANCIAL OBLIGATIONS AS THEY COME DUE AND ANY ESTIMATED FINANCIAL LOSS IN THE EVENT OF DEFAULT OR IMPAIRMENT. SEE APPLICABLE MOODY'S RATING SYMBOLS AND DEFINITIONS PUBLICATION FOR INFORMATION ON THE TYPES OF CONTRACTUAL FINANCIAL OBLIGATIONS ADDRESSED BY MOODY'S CREDIT RATINGS. CREDIT RATINGS DO NOT ADDRESS ANY OTHER RISK, INCLUDING BUT NOT LIMITED TO: LIQUIDITY RISK, MARKET VALUE RISK, OR PRICE VOLATILITY. CREDIT RATINGS, NON-CREDIT ASSESSMENTS ("ASSESSMENTS"), AND OTHER OPINIONS INCLUDED IN MOODY'S PUBLICATIONS ARE NOT STATEMENTS OF CURRENT OR HISTORICAL FACT. MOODY'S PUBLICATIONS MAY ALSO INCLUDE QUANTITATIVE MODEL-BASED ESTIMATES OF CREDIT RISK AND RELATED OPINIONS OR COMMENTARY PUBLISHED BY MOODY'S ANALYTICS. INC. AND/OR ITS AFFILIATES. MOODY'S CREDIT RATINGS. ASSESSMENTS. OTHER OPINIONS AND PUBLICATIONS DO NOT CONSTITUTE OR PROVIDE INVESTMENT OR FINANCIAL ADVICE, AND MOODY'S CREDIT RATINGS, ASSESSMENTS, OTHER OPINIONS AND PUBLICATIONS ARE NOT AND DO NOT PROVIDE RECOMMENDATIONS TO PURCHASE, SELL, OR HOLD PARTICULAR SECURITIES. MOODY'S CREDIT RATINGS, ASSESSMENTS, OTHER OPINIONS AND PUBLICATIONS DO NOT COMMENT ON THE SUITABILITY OF AN INVESTMENT FOR ANY PARTICULAR INVESTOR. MOODY'S ISSUES ITS CREDIT RATINGS, ASSESSMENTS AND OTHER OPINIONS AND PUBLISHES ITS PUBLICATIONS WITH THE EXPECTATION AND UNDERSTANDING THAT EACH INVESTOR WILL. WITH DUE CARE. MAKE ITS OWN STUDY AND EVALUATION OF EACH SECURITY THAT IS UNDER CONSIDERATION FOR PURCHASE. HOLDING, OR SALE.

MOODY'S CREDIT RATINGS, ASSESSMENTS, OTHER OPINIONS, AND PUBLICATIONS ARE NOT INTENDED FOR USE BY RETAIL INVESTORS AND IT WOULD BE RECKLESS AND INAPPROPRIATE FOR RETAIL INVESTORS TO USE MOODY'S CREDIT RATINGS, ASSESSMENTS, OTHER OPINIONS OR PUBLICATIONS WHEN MAKING AN INVESTMENT DECISION. IF IN DOUBT YOU SHOULD CONTACT YOUR FINANCIAL OR OTHER PROFESSIONAL ADVISER.

ALL INFORMATION CONTAINED HEREIN IS PROTECTED BY LAW, INCLUDING BUT NOT LIMITED TO, COPYRIGHT LAW, AND NONE OF SUCH INFORMATION MAY BE COPIED OR OTHERWISE REPRODUCED, REPACKAGED, FURTHER TRANSMITTED, TRANSFERRED, DISSEMINATED, REDISTRIBUTED OR RESOLD, OR STORED FOR SUBSEQUENT USE FOR ANY SUCH PURPOSE, IN WHOLE OR IN PART, IN ANY FORM OR MANNER OR BY ANY MEANS WHATSOEVER, BY ANY PERSON WITHOUT MOODY'S PRIOR WRITTEN CONSENT.

MOODY'S CREDIT RATINGS, ASSESSMENTS, OTHER OPINIONS AND PUBLICATIONS ARE NOT INTENDED FOR USE BY ANY PERSON AS A BENCHMARK AS THAT TERM IS DEFINED FOR REGULATORY PURPOSES AND MUST NOT BE USED IN ANY WAY THAT COULD RESULT IN THEM BEING CONSIDERED A BENCHMARK.

All information contained herein is obtained by MOODY'S from sources believed by it to be accurate and reliable. Because of the possibility of human or mechanical error as well as other factors, however, all information contained herein is provided "AS IS" without warranty of any kind. MOODY'S adopts all necessary measures so that the information it uses in assigning a credit rating is of sufficient quality and from sources MOODY'S considers to be reliable including, when appropriate, independent third-party sources. However, MOODY'S is not an auditor and cannot in every instance independently verify or validate information received in the rating process or in preparing its Publications.

To the extent permitted by law, MOODY'S and its directors, officers, employees, agents, representatives, licensors and suppliers disclaim liability to any person or entity for any indirect, special, consequential, or incidental losses or damages whatsoever arising from or in connection with the information contained herein or the use of or inability to use any such information, even if MOODY'S or any of its directors, officers, employees, agents, representatives, licensors or suppliers is advised in advance of the possibility of such losses or damages, including but not limited to: (a) any loss of present or prospective profits or (b) any loss or damage arising where the relevant financial instrument is not the subject of a particular credit rating assigned by MOODY'S.

To the extent permitted by law, MOODY'S and its directors, officers, employees, agents, representatives, licensors and suppliers disclaim liability for any direct or compensatory losses or damages caused to any person or entity, including but not limited to by any negligence (but excluding fraud, willful misconduct or any other type of liability that, for the avoidance of doubt, by law cannot be excluded) on the part of, or any contingency within or beyond the control of, MOODY'S or any of its directors, officers, employees, agents, representatives, licensors or suppliers, arising from or in connection with the information contained herein or the use of or inability to use any such information. NO WARRANTY, EXPRESS OR IMPLIED, AS TO THE ACCURACY, TIMELINESS, COMPLETENESS, MERCHANTABILITY OR FITNESS FOR ANY PARTICULAR PURPOSE OF ANY CREDIT RATING, ASSESSMENT, OTHER OPINION OR INFORMATION IS GIVEN OR MADE BY MOODY'S IN ANY FORM OR MANNER WHATSOEVER.

Moody's Investors Service, Inc., a wholly-owned credit rating agency subsidiary of Moody's Corporation ("MCO"), hereby discloses that most issuers of debt securities (including corporate and municipal bonds, debentures, notes and commercial paper) and preferred stock rated by Moody's Investors Service, Inc. have, prior to assignment of any credit rating, agreed to pay to Moody's Investors Service, Inc. have, prior to assignment of any credit rating sopinions and services rendered by it fees ranging from \$1,000 to approximately \$5,000,000. MCO and Moody's Investors Service also maintain policies and procedures to address the independence of Moody's Investors Service credit ratings processes. Information regarding certain affiliations that may exist between directors of MCO and rated entities, and between entities who hold credit ratings from Moody's Investors Service and have also publicly reported to the SEC an ownership interest in MCO of more than 5%, is posted annually at <u>www.moodys.com</u> under the heading "Investor Relations — Corporate Governance — Director and Shareholder Affiliation Policy."

Additional terms for Australia only: Any publication into Australia of this document is pursuant to the Australian Financial Services License of MOODY'S affiliate, Moody's Investors Service Pty Limited ABN 61 003 399 657AFSL 336969 and/or Moody's Analytics Australia Pty Ltd ABN 94 105 136 972 AFSL 383569 (as applicable). This document is intended to be provided only to "wholesale clients" within the meaning of section 761G of the Corporations Act 2001. By continuing to access this document from within Australia, you represent to MOODY'S that you are, or are accessing the document as a representative of, a "wholesale client" and that neither you nor the entity you represent will directly or indirectly disseminate this document or its contents to "retail clients" within the meaning of section 761G of the Corporations Act 2001. MOODY'S credit rating is an opinion as to the creditworthiness of a debt obligation of the issuer, not on the equity securities of the issuer or any form of security that is available to retail investors.

Additional terms for Japan only: Moody's Japan K.K. ("MJKK") is a wholly-owned credit rating agency subsidiary of Moody's Group Japan G.K., which is wholly-owned by Moody's Overseas Holdings Inc., a wholly-owned subsidiary of MCO. Moody's SF Japan K.K. ("MSFJ") is a wholly-owned credit rating agency subsidiary of MJKK. MSFJ is not a Nationally Recognized Statistical Rating Organization ("NRSRO"). Therefore, credit ratings assigned by MSFJ are Non-NRSRO Credit Ratings. Non-NRSRO Credit Ratings are assigned by an entity that is not a NRSRO and, consequently, the rated obligation will not qualify for certain types of treatment under U.S. laws. MJKK and MSFJ are credit rating agencies registered with the Japan Financial Services Agency and their registration numbers are FSA Commissioner (Ratings) No. 2 and 3 respectively.

MJKK or MSFJ (as applicable) hereby disclose that most issuers of debt securities (including corporate and municipal bonds, debentures, notes and commercial paper) and preferred stock rated by MJKK or MSFJ (as applicable) have, prior to assignment of any credit rating, agreed to pay to MJKK or MSFJ (as applicable) for credit ratings opinions and services rendered by it fees ranging from JPY100,000 to approximately JPY550,000,000.

MJKK and MSFJ also maintain policies and procedures to address Japanese regulatory requirements.

REPORT NUMBER 1350211

CLIENT SERVICES

Americas	1-212-553-1653
Asia Pacific	852-3551-3077
Japan	81-3-5408-4100
EMEA	44-20-7772-5454

MOODY'S INVESTORS SERVICE